

List of tools required for "Smart coolingTM" system installation.



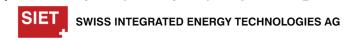








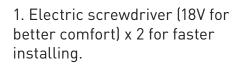




www.smartcooling.us

Any technical support, please contact: support@smartcooling.us







2. Torque screwdriver XH3 (3mm),2.2 N·m (newton meters).



3. Set of wrenches 6-24 mm



4. Spanner socket set 6-24 mm



5. Hummer tool



6. Screwdriver Set

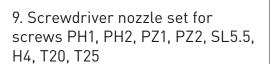


7. Angle grinder 4 1/2"



8. Extension cord reel 50m







10. Screwdriver nozzle (with magnets) set for bolts



11. Plumbing wrenches set



12. Pliers set



13. Pipe cutter for stainless steel pipe



14. Pipe cutter (for pipes up to 1/2")



15. Protective gloves



16. Protective glasses









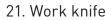
17. Electric drill with hammer

18. Drills set for concrete 3-12mm

19. Drills set for metal 3-12mm

20. Thread tap set







22. Head flashlight

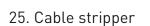


23. Ear protection



24. Scissors







26. Tape-measure



27. Indicator screwdriver



28. Hand pipe bender



29. Safety helmet





READ QR CODE



www.smartcooling.us
Any technical support,
please contact:
support@smartcooling.us